

N-channel 40 V 1.6 mΩ standard level MOSFET in TO220 15 July 2013 Product data sheet

1. General description

Standard level N-channel MOSFET in SOT78 (TO220) using TrenchMOS technology. Product design and manufacture has been optimized for use in battery operated power tools.

2. Features and benefits

- High efficiency due to low switching and conduction losses
- Robust construction for demanding applications
- Standard level gate

3. Applications

- Battery-powered tools
- Load switching
- Motor control
- Uninterruptible power supplies

4. Quick reference data

Table 1. C	Quick reference data						
Symbol	Parameter	Conditions		Min	Тур	Max	Unit
V _{DS}	drain-source voltage	T _j ≥ 25 °C; T _j ≤ 175 °C		-	-	40	V
I _D	drain current	T _{mb} = 25 °C; V _{GS} = 10 V; <u>Fig. 1</u>	[1]	-	-	150	А
P _{tot}	total power dissipation	T _{mb} = 25 °C; <u>Fig. 2</u>		-	-	338	W
Static chara	acteristics	·					
R _{DSon}	drain-source on-state resistance	V_{GS} = 10 V; I _D = 25 A; T _j = 100 °C; Fig. 13		-	1.9	2.3	mΩ
		V _{GS} = 10 V; I _D = 25 A; T _j = 25 °C; Fig. 14	[2]	-	1.3	1.6	mΩ
Dynamic cl	naracteristics						
Q _{GD}	gate-drain charge	V_{GS} = 10 V; I _D = 75 A; V _{DS} = 20 V;		-	32	-	nC
Q _{G(tot)}	total gate charge	T _j = 25 °C; <u>Fig. 15</u> ; <u>Fig. 16</u>		-	136	-	nC

nexperia

N-channel 40 V 1.6 mΩ standard level MOSFET in TO220

Symbol	Parameter	Conditions		Min	Тур	Max	Unit
Avalanche ruggedness							
E _{DS(AL)S}	non-repetitive drain- source avalanche energy			-	-	1.1	J

Continuous current is limited by package Measured 3 mm from package. [1]

[2]

Pinning information 5.

Table 2.	Pinning	information		
Pin	Symbol	Description	Simplified outline	Graphic symbol
1	G	gate	mb	D
2	D	drain		
3	S	source		G-UF44
mb	D	drain	TO-220AB (SOT78)	mbb076 S

Ordering information 6.

Table 3. Ordering information							
Type number	Package						
	Name	Description	Version				
PSMN1R5-40PS	TO-220AB	plastic single-ended package; heatsink mounted; 1 mounting hole; 3-lead TO-220AB	SOT78				

Marking 7.

Table 4. Marking codes	
Type number	Marking code
PSMN1R5-40PS	PSMN1R5-40PS

N-channel 40 V 1.6 mΩ standard level MOSFET in TO220

8. Limiting values

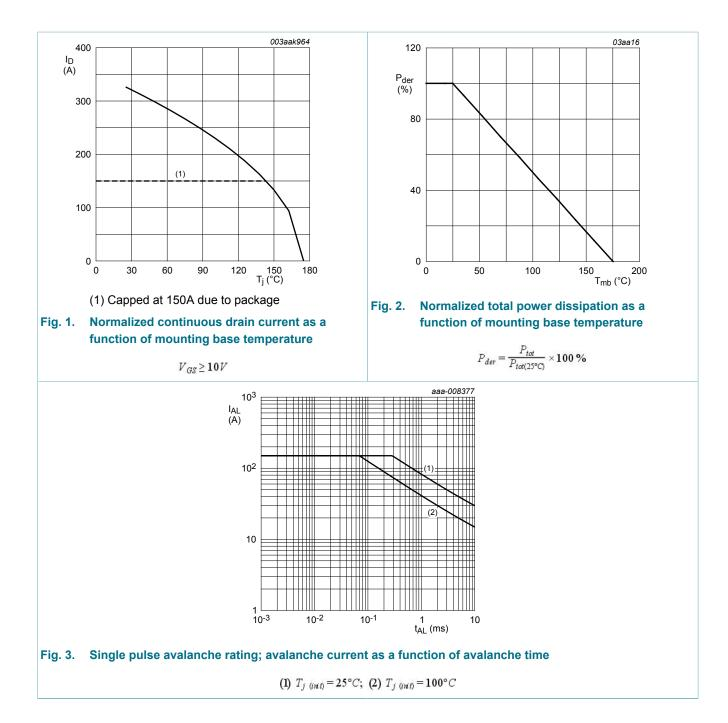
Table 5.Limiting values

In accordance with the Absolute Maximum Rating System (IEC 60134).

Symbol	Parameter	Conditions		Min	Max	Unit
V _{DS}	drain-source voltage	T _j ≥ 25 °C; T _j ≤ 175 °C		-	40	V
V _{DGR}	drain-gate voltage	$T_j \ge 25 \text{ °C}; T_j \le 175 \text{ °C}; R_{GS} = 20 \text{ k}\Omega$		-	40	V
V _{GS}	gate-source voltage			-20	20	V
I _D	drain current	V _{GS} = 10 V; T _{mb} = 100 °C; <u>Fig. 1</u>	[1]	-	150	А
		V _{GS} = 10 V; T _{mb} = 25 °C; <u>Fig. 1</u>	[1]	-	150	А
I _{DM}	peak drain current	pulsed; $t_p \le 10 \ \mu s$; $T_{mb} = 25 \ ^{\circ}C$; Fig. 4		-	1301	А
P _{tot}	total power dissipation	T _{mb} = 25 °C; <u>Fig. 2</u>		-	338	W
T _{stg}	storage temperature			-55	175	°C
Tj	junction temperature			-55	175	°C
T _{sld(M)}	peak soldering temperature			-	260	°C
Source-dra	in diode					
I _S	source current	T _{mb} = 25 °C	[1]	-	150	А
I _{SM}	peak source current	pulsed; $t_p \le 10 \ \mu s$; $T_{mb} = 25 \ ^\circ C$		-	1301	А
Avalanche	ruggedness					
E _{DS(AL)S}	non-repetitive drain-source avalanche energy	$\begin{split} V_{GS} &= 10 \text{ V}; \text{T}_{j(\text{init})} = 25 ^{\circ}\text{C}; \text{I}_{D} = 150 \text{ A}; \\ V_{sup} &\leq 40 \text{ V}; \text{ unclamped}; \text{R}_{GS} = 50 \Omega; \\ t_{p} &= 0.1 \text{ms}; \text{Fig. } \text{3} \end{split}$		-	1.1	J

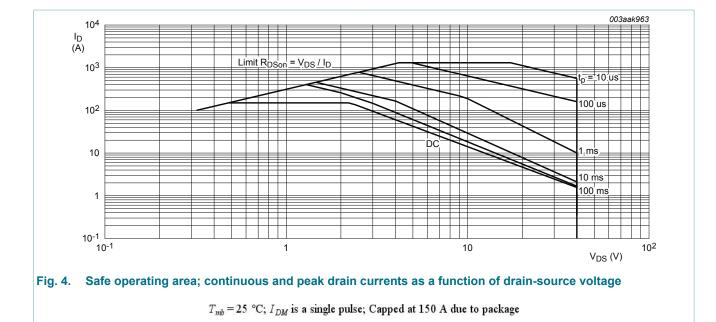
[1] Continuous current is limited by package

N-channel 40 V 1.6 m Ω standard level MOSFET in TO220



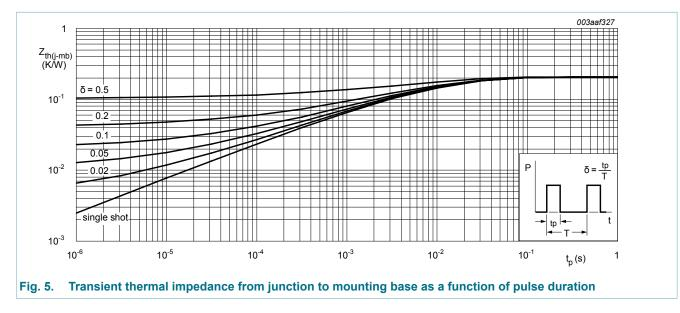
Nexperia

N-channel 40 V 1.6 m Ω standard level MOSFET in TO220



9. Thermal characteristics

Table 6. Thermal characteristics								
Symbol	Parameter	Conditions		Min	Тур	Max	Unit	
R _{th(j-mb)}	thermal resistance from junction to mounting base	Fig. <u>5</u>		-	0.22	0.44	K/W	
R _{th(j-a)}	thermal resistance from junction to ambient	Vertical in free air		-	60	-	K/W	



PSMN1R5-40PS

All information provided in this document is subject to legal disclaimers.

N-channel 40 V 1.6 m Ω standard level MOSFET in TO220

10. Characteristics

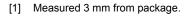
Symbol	Parameter	Conditions		Min	Тур	Max	Unit
Static chara	octeristics	1					
V _{(BR)DSS}	drain-source	I_D = 250 µA; V_{GS} = 0 V; T_j = -55 °C		36	-	-	V
	breakdown voltage	I_D = 250 µA; V_{GS} = 0 V; T_j = 25 °C		40	-	-	V
V _{GS(th)}	gate-source threshold voltage	I _D = 1 mA; V _{DS} = V _{GS} ; T _j = -55 °C; <u>Fig. 11</u>		-	-	4.6	V
		I _D = 1 mA; V _{DS} = V _{GS} ; T _j = 175 °C; Fig. 11		1	-	-	V
		I _D = 1 mA; V _{DS} = V _{GS} ; T _j = 25 °C; Fig. 12; Fig. 11		2	3	4	V
I _{DSS}	drain leakage current	V_{DS} = 40 V; V_{GS} = 0 V; T_j = 25 °C		-	0.02	10	μA
		V _{DS} = 40 V; V _{GS} = 0 V; T _j = 175 °C		-	250	500	μA
I _{GSS}	gate leakage current	V_{GS} = 20 V; V_{DS} = 0 V; T_j = 25 °C		-	2	100	nA
		V_{GS} = -20 V; V_{DS} = 0 V; T_j = 25 °C		-	2	100	nA
Boom	drain-source on-state resistance	V _{GS} = 10 V; I _D = 25 A; T _j = 100 °C; Fig. 13		-	1.9	2.3	mΩ
		V _{GS} = 10 V; I _D = 25 A; T _j = 175 °C; Fig. 13		-	2.6	3.2	mΩ
		V _{GS} = 10 V; I _D = 25 A; T _j = 25 °C; Fig. 14	[1]	-	1.3	1.6	mΩ
R _G	internal gate resistance (AC)	f = 1 MHz		-	1.1	-	Ω
Dynamic ch	aracteristics	·					
Q _{G(tot)}	total gate charge	$I_D = 0 \text{ A}; V_{DS} = 0 \text{ V}; V_{GS} = 10 \text{ V}$		-	133	-	nC
		I_D = 75 A; V_{DS} = 20 V; V_{GS} = 10 V;		-	136	-	nC
Q _{GS}	gate-source charge	T _j = 25 °C; <u>Fig. 15</u> ; <u>Fig. 16</u>		-	52	-	nC
Q _{GS(th)}	pre-threshold gate- source charge			-	30	-	nC
Q _{GS(th-pl)}	post-threshold gate- source charge	-		-	22.5	-	nC
Q _{GD}	gate-drain charge			-	32	-	nC
V _{GS(pl)}	gate-source plateau voltage	I _D = 75 A; V _{DS} = 20 V; T _j = 25 °C; Fig. 15; Fig. 16		-	6.1	-	V
C _{iss}	input capacitance	V _{DS} = 20 V; V _{GS} = 0 V; f = 1 MHz;		-	9710	-	pF
C _{oss}	output capacitance	T _j = 25 °C; <u>Fig. 17</u>		-	2042	-	pF

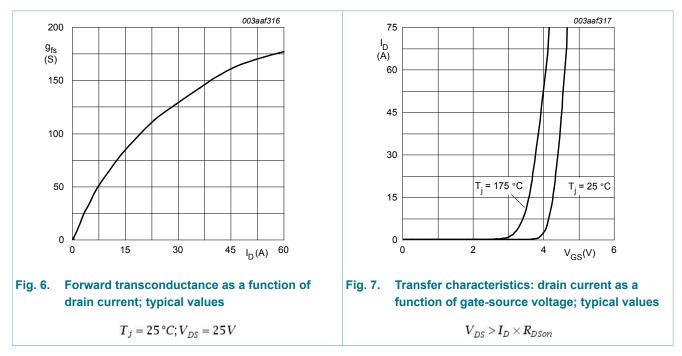
Nexperia

PSMN1R5-40PS

N-channel 40 V 1.6 m Ω standard level MOSFET in TO220

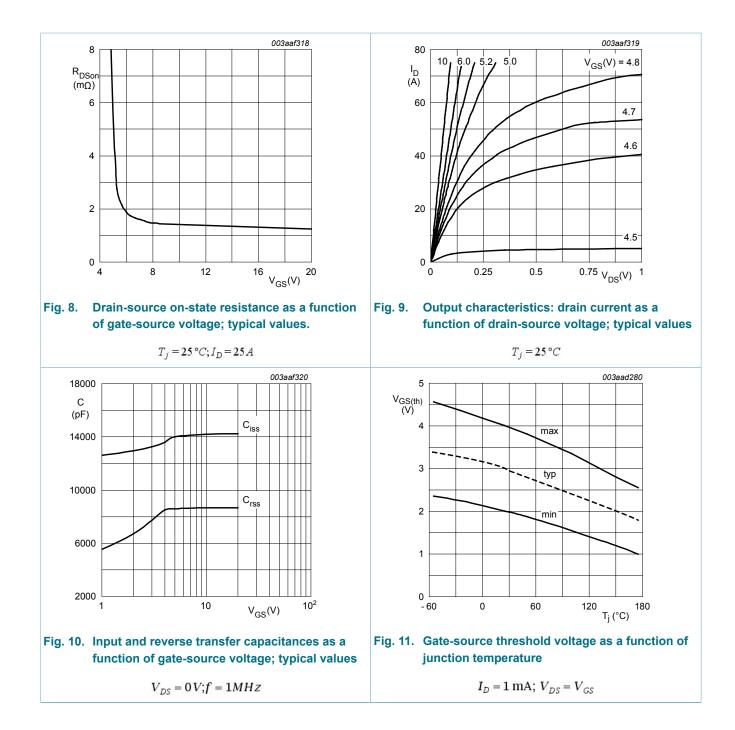
Symbol	Parameter	Conditions		Min	Тур	Мах	Unit
C _{rss}	reverse transfer capacitance			-	994	-	pF
t _{d(on)}	turn-on delay time	V_{DS} = 20 V; R _L = 0.8 Ω; V _{GS} = 10 V; R _{G(ext)} = 4.7 Ω; T _j = 25 °C		-	45	-	ns
t _r	rise time			-	66	-	ns
t _{d(off)}	turn-off delay time			-	111	-	ns
t _f	fall time			-	53	-	ns
Source-drain	diode	I			1)
V _{SD}	source-drain voltage	I_{S} = 25 A; V_{GS} = 0 V; T_{j} = 25 °C; <u>Fig. 18</u>		-	0.8	1.2	V
t _{rr}	reverse recovery time	$I_{S} = 25 \text{ A}; \text{ dI}_{S}/\text{dt} = -100 \text{ A}/\mu\text{s}; \text{ V}_{GS} = 0 \text{ V}; \\ \text{V}_{DS} = 20 \text{ V}; \text{ T}_{j} = 25 ^{\circ}\text{C}$		-	64	-	ns
Q _r	recovered charge	$I_{S} = 25 \text{ A}; \text{ dI}_{S}/\text{dt} = -100 \text{ A}/\mu\text{s}; \text{ V}_{GS} = 0 \text{ V};$ $V_{DS} = 20 \text{ V}; \text{ T}_{j} = 25 \text{ °C}$		-	117	-	nC





Nexperia

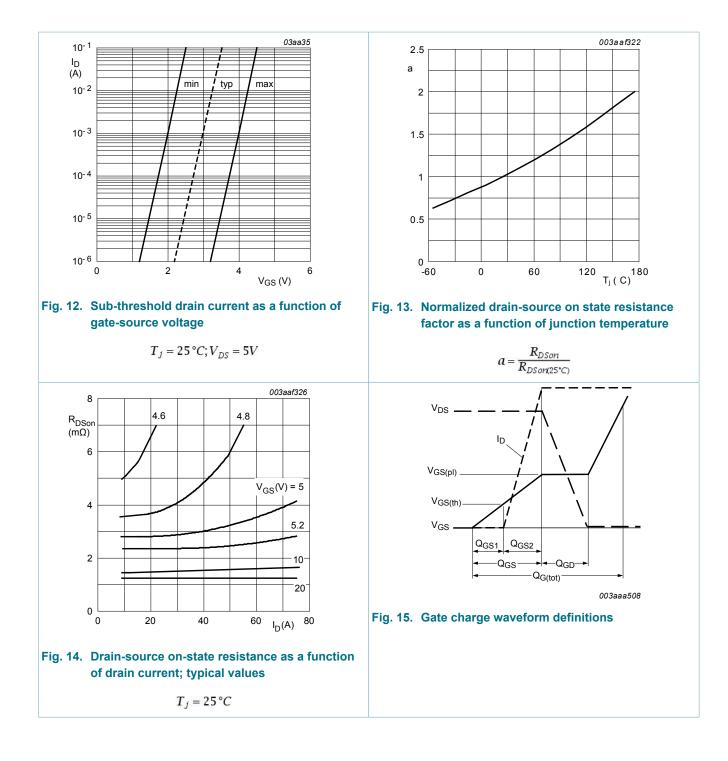
N-channel 40 V 1.6 m Ω standard level MOSFET in TO220



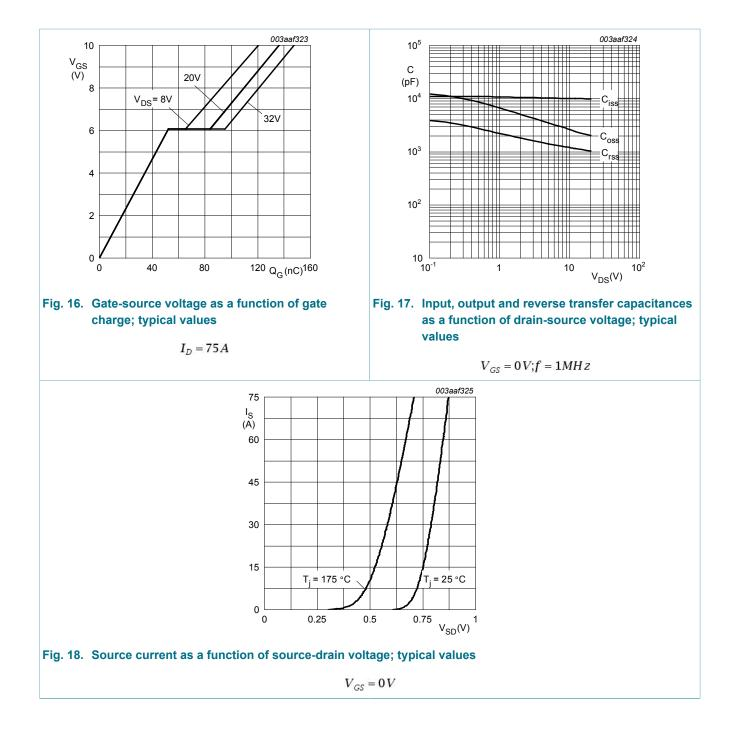
Nexperia

PSMN1R5-40PS

N-channel 40 V 1.6 m Ω standard level MOSFET in TO220

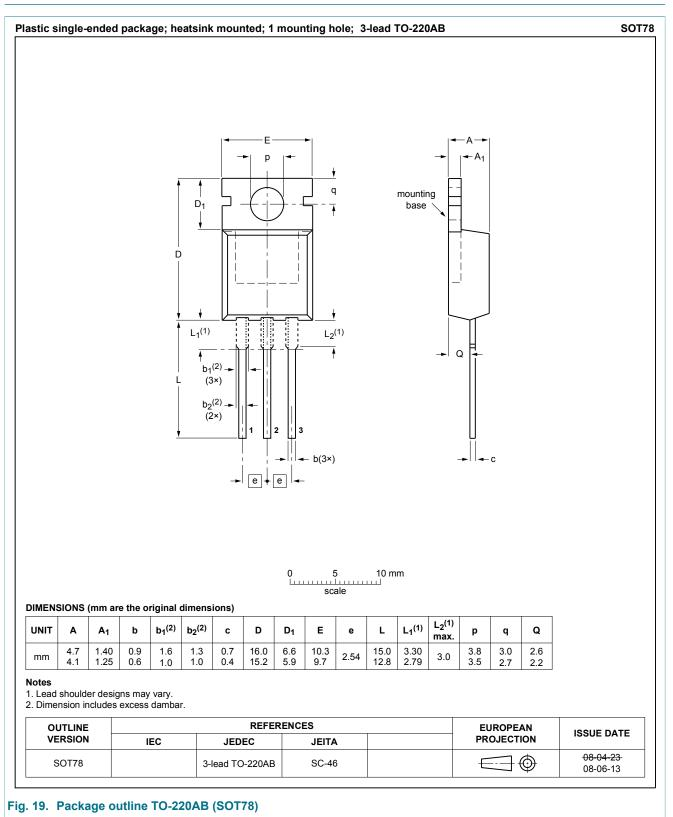


N-channel 40 V 1.6 m Ω standard level MOSFET in TO220



N-channel 40 V 1.6 m Ω standard level MOSFET in TO220

11. Package outline



PSMN1R5-40PS

All information provided in this document is subject to legal disclaimers.

© Nexperia B.V. 2017. All rights reserved

N-channel 40 V 1.6 m Ω standard level MOSFET in TO220

12. Legal information

12.1 Data sheet status

Document status [1][2]	Product status [3]	Definition
Objective [short] data sheet	Development	This document contains data from the objective specification for product development.
Preliminary [short] data sheet	Qualification	This document contains data from the preliminary specification.
Product [short] data sheet	Production	This document contains the product specification.

[1] Please consult the most recently issued document before initiating or completing a design.

[2] The term 'short data sheet' is explained in section "Definitions".

[3] The product status of device(s) described in this document may have changed since this document was published and may differ in case of multiple devices. The latest product status information is available on the Internet at URL <u>http://www.nexperia</u>.com.

12.2 Definitions

Preview — The document is a preview version only. The document is still subject to formal approval, which may result in modifications or additions. Nexperia does not give any representations or warranties as to the accuracy or completeness of information included herein and shall have no liability for the consequences of use of such information.

Draft — The document is a draft version only. The content is still under internal review and subject to formal approval, which may result in modifications or additions. Nexperia does not give any representations or warranties as to the accuracy or completeness of information included herein and shall have no liability for the consequences of use of such information.

Short data sheet — A short data sheet is an extract from a full data sheet with the same product type number(s) and title. A short data sheet is intended for quick reference only and should not be relied upon to contain detailed and full information. For detailed and full information see the relevant full data sheet, which is available on request via the local Nexperia sales office. In case of any inconsistency or conflict with the short data sheet, the full data sheet shall prevail.

Product specification — The information and data provided in a Product data sheet shall define the specification of the product as agreed between Nexperia and its customer, unless Nexperia and

customer have explicitly agreed otherwise in writing. In no event however, shall an agreement be valid in which the Nexperia product is deemed to offer functions and qualities beyond those described in the Product data sheet.

12.3 Disclaimers

Limited warranty and liability — Information in this document is believed to be accurate and reliable. However, Nexperia does not give any representations or warranties, expressed or implied, as to the accuracy or completeness of such information and shall have no liability for the consequences of use of such information. Nexperia takes no responsibility for the content in this document if provided by an information source outside of Nexperia.

In no event shall Nexperia be liable for any indirect, incidental, punitive, special or consequential damages (including - without limitation lost profits, lost savings, business interruption, costs related to the removal or replacement of any products or rework charges) whether or not such damages are based on tort (including negligence), warranty, breach of contract or any other legal theory.

Notwithstanding any damages that customer might incur for any reason whatsoever, Nexperia's aggregate and cumulative liability towards customer for the products described herein shall be limited in accordance with the *Terms and conditions of commercial sale* of Nexperia.

Right to make changes — Nexperia reserves the right to make changes to information published in this document, including without limitation specifications and product descriptions, at any time and without notice. This document supersedes and replaces all information supplied prior to the publication hereof.

Suitability for use — Nexperia products are not designed, authorized or warranted to be suitable for use in life support, life-critical or safety-critical systems or equipment, nor in applications where failure or malfunction of a Nexperia product can reasonably be expected to result in personal injury, death or severe property or environmental damage. Nexperia and its suppliers accept no liability for inclusion and/or use of Nexperia products in such equipment or applications and therefore such inclusion and/or use is at the customer's own risk.

Quick reference data — The Quick reference data is an extract of the product data given in the Limiting values and Characteristics sections of this document, and as such is not complete, exhaustive or legally binding.

Applications — Applications that are described herein for any of these products are for illustrative purposes only. Nexperia makes no representation or warranty that such applications will be suitable for the specified use without further testing or modification.

Customers are responsible for the design and operation of their applications and products using Nexperia products, and Nexperia accepts no liability for any assistance with applications or customer product design. It is customer's sole responsibility to determine whether the Nexperia product is suitable and fit for the customer's applications and products planned, as well as for the planned application and use of customer's third party customer(s). Customers should provide appropriate design and operating safeguards to minimize the risks associated with their applications and products.

Nexperia does not accept any liability related to any default, damage, costs or problem which is based on any weakness or default in the customer's applications or products, or the application or use by customer's third party customer(s). Customer is responsible for doing all necessary testing for the customer's applications and products using Nexperia products in order to avoid a default of the applications and the products or of the application or use by customer's third party customer(s). Nexperia does not accept any liability in this respect.

Limiting values — Stress above one or more limiting values (as defined in the Absolute Maximum Ratings System of IEC 60134) will cause permanent damage to the device. Limiting values are stress ratings only and (proper) operation of the device at these or any other conditions above those given in the Recommended operating conditions section (if present) or the Characteristics sections of this document is not warranted. Constant or repeated exposure to limiting values will permanently and irreversibly affect the quality and reliability of the device.

Terms and conditions of commercial sale - Nexperia

products are sold subject to the general terms and conditions of commercial sale, as published at http://www.nexperia.com/profile/terms, unless otherwise agreed in a valid written individual agreement. In case an individual agreement is concluded only the terms and conditions of the respective agreement shall apply. Nexperia hereby expressly objects to applying the customer's general terms and conditions with regard to the purchase of Nexperia products by customer.

No offer to sell or license — Nothing in this document may be interpreted or construed as an offer to sell products that is open for acceptance or the

N-channel 40 V 1.6 m Ω standard level MOSFET in TO220

grant, conveyance or implication of any license under any copyrights, patents or other industrial or intellectual property rights.

Export control — This document as well as the item(s) described herein may be subject to export control regulations. Export might require a prior authorization from competent authorities.

Non-automotive qualified products — Unless this data sheet expressly states that this specific Nexperia product is automotive qualified, the product is not suitable for automotive use. It is neither qualified nor tested in accordance with automotive testing or application requirements. Nexperia accepts no liability for inclusion and/or use of non-automotive qualified products in automotive equipment or applications.

In the event that customer uses the product for design-in and use in automotive applications to automotive specifications and standards, customer (a) shall use the product without Nexperia's warranty of the product for such automotive applications, use and specifications, and (b) whenever customer uses the product for automotive applications beyond Nexperia's specifications such use shall be solely at customer's own risk, and (c) customer fully indemnifies Nexperia for any liability, damages or failed product claims resulting from customer design and use of the product for automotive applications beyond Nexperia's standard warranty and Nexperia's product specifications.

Translations — A non-English (translated) version of a document is for reference only. The English version shall prevail in case of any discrepancy between the translated and English versions.

12.4 Trademarks

Notice: All referenced brands, product names, service names and trademarks are the property of their respective owners.

N-channel 40 V 1.6 m Ω standard level MOSFET in TO220

13. Contents

1	General description	1
2	Features and benefits	1
3	Applications	1
4	Quick reference data	1
5	Pinning information	2
6	Ordering information	2
7	Marking	2
8	Limiting values	3
9	Thermal characteristics	5
10	Characteristics	6
11	Package outline	11
12	Legal information	12
12.1	Data sheet status	12
12.2	Definitions	12
12.3	Disclaimers	12
12.4	Trademarks	13

© Nexperia B.V. 2017. All rights reserved

For more information, please visit: http://www.nexperia.com For sales office addresses, please send an email to: salesaddresses@nexperia.com Date of release: 15 July 2013