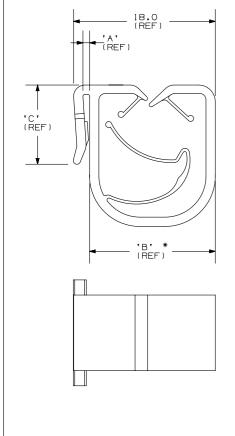
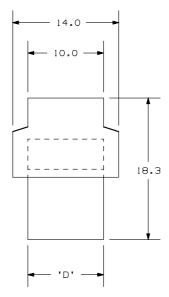
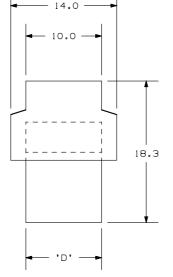
THIS COPY IS PROVIDED ON A RESTRICTED BASIS AND IS NOT TO BE USED IN ANY WAY DETRIMENTAL TO THE INTERESTS OF PANDUIT CORPORATION.

PANDUIT PART NO.	BUNDLE DIA MIN - MAX.	DIMENSIONS					COL OD	WEIGHT	
		* A *	'B'	" C "	'D'	MATERIAL	COLOR	grams 100 pcs	
HCME06A1220	6 - 12	1.2	15	12.0	10.0	NYLON 6/6	BLACK	150	
HCME06A12130	6 - 12	1.2	15	12.0	10.0	ACETAL	DENCK	150	







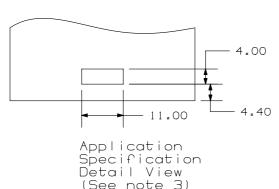




SCALE: FULL

NOTES:

- 1. SEE www.panduit.com FOR CURRENT PART NUMBER SUFFIX DESIGNATION FOR PACKAGE SIZE AND PART COLOR.
- 2. (*) DIMENSIONAL VARIANCE IS POSSIBLE DUE TO MOLDING PROCESS RELATED SINK MARKS.
- 3. APPLICATION SPECIFICATION: PUNCHED RECTANGULAR HOLE: 4.0 x 11.0 mm PANEL THICKNESS: 0.6 - 1.2 mm



CAD FILENAME/LAYERS 10B015IX_DC/00 - GB1932BF_REV08

TINLEY PARK, ILLINOIS

HARNESS CLIP FOR EDGE MOUNT

Unless otherwise specified, all dimensions are metric tolerance; ±0.5mm

SEE TABLE

DRAWN BY JAD	MAT'L:
DATE 5-7-98	
CHK 'D	

SCALE 2X DRAWING NO. GB 1932BF

									5/10
08	3/20/13	BWG	JADE	REVISED DIMENSION "D" WAS 9.7 - 9.7. CADFILE WAS GO1932BF_PB_HCME06A12_07. REVISED NOTE 1.	GB1932BF	8		PBC	DATE 5-7-98
REV	DATE	ВҮ	СНК	DESCRIPTION	ECN -	R	CUST	SUP	CHK 'D