

POWER TRANSFORMER CHASSIS MOUNT: Autotransformer

N-1000MG

Electrical Specifications (@25°C)

1. Maximum Power: 1,000 VA

2. Input Voltage: 115 V, 50 / 60 Hz

3. Output Voltage: 230V <u>+</u> 5%

4. Full Secondary Load: 4.35 Amps RMS



The N-1000MG is part of the line of Auto-Transformers that are single winding transformers in which the primary coil is a fraction of the entire winding for voltage step-up. This causes part of the power to be transferred conductively through the windings, rather than all of the power being transferred by induction.

Safety:

These units are designed with 1500V isolation between the winding and the core. Materials and construction are rated for Class B insulation system.

Dimensions:

Unit: In inches

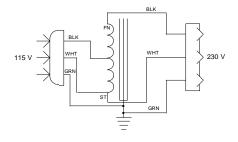
А	В	С	D	Е
5. <u>375</u> 12	4.50	5.50	3.50	<u>4.125</u> 4.
5				125

Weight: 17.39 lbs

Mounting Holes: .656 x 281

Connection: 6 ft. long cord with NEMA 5-15P Plug, 1 ft. long cord with NEMA 6-15P socket.

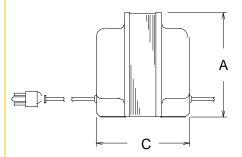
Schematic:

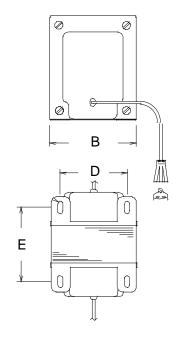


RoHS Compliance: As of manufacturing date February 2005, all standard products meet the requirements of 2011/65/EU, known as the RoHS initiative.

* Upon printing, this document is considered "uncontrolled". Please contact Triad Magnetics' website for the most current version.







Web: www.TriadMagnetics.com Phone 951-277-0757 Fax 951-277-2757

460 Harley Knox Blvd. Perris. California 92571

Publish Date: December 4, 2013 May

<u>11, 2015</u>